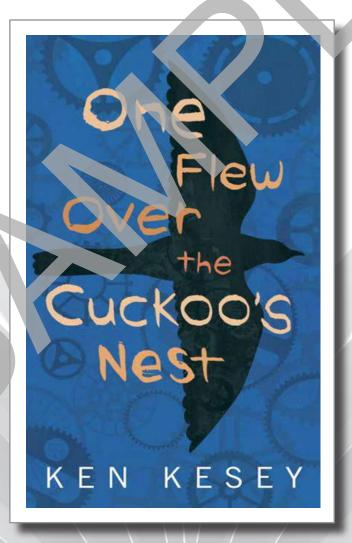


GRADES 9-12



One Flew Over the Cuckoo's Nest

Ken Kesey



READ, WRITE, THINK, DISCUSS AND CONNECT

One Flew Over the Cuckoo's Nest

Ken Kesey

STUDENT PACKET

NOTE:

The trade book edition of the novel used to prepare this guide is found in the Novel Units catalog and on the Novel Units website. Using other editions may have varied page references.

Please note: We have assigned Interest Levels based on our knowledge of the themes and ideas of the books included in the Novel Units sets, however, please assess the appropriateness of this novel or trade book for the age level and maturity of your students prior to reading with them. You know your students best!

ISBN 978-1-50204-857-8

Copyright infringement is a violation of Federal Law.

© 2020 by Novel Units, Inc., St. Louis, MO. All rights reserved. No part of this publication may be reproduced, translated, stored in a retrieval system, or transmitted in any way or by any means (electronic, mechanical, photocopying, recording, or otherwise) without prior written permission from Novel Units, Inc.

Reproduction of any part of this publication for an entire school or for a school system, by for-profit institutions and tutoring centers, or for commercial sale is strictly prohibited.

Novel Units is a registered trademark of Conn Education.

Printed in the United States of America.

To order, contact your local school supply store, or:

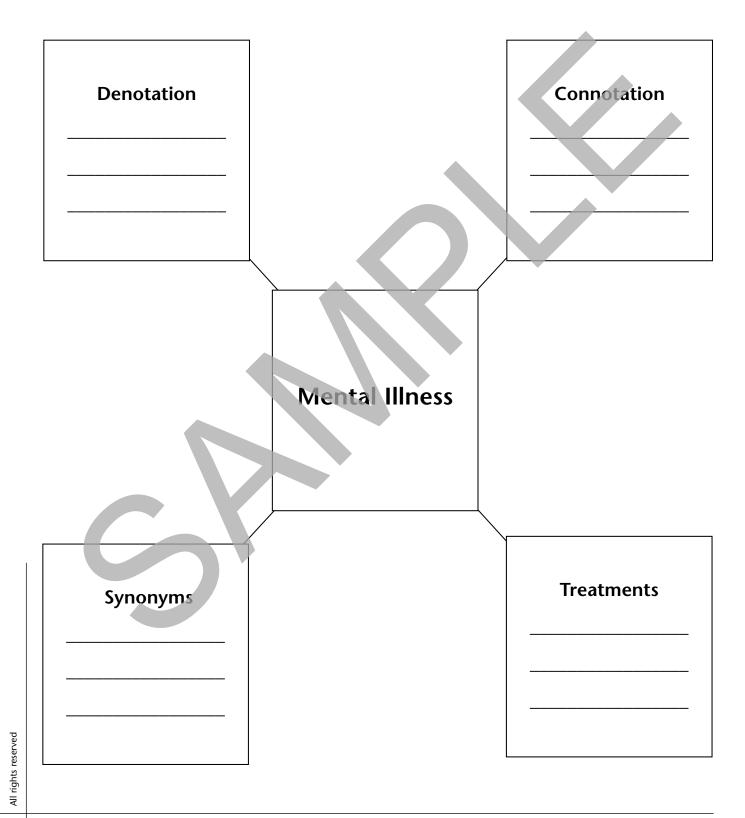
Toll-Free Fax: 877.716.7272 Phone: 888.650.4224 3901 Union Blvd., Suite 155 St. Louis, MO 63115

sales@novelunits.com

novelunits.com

One Flew Over the Cuckoo's Nest Activity #2 • Anticipation Guide Use Before Reading

Directions: Working with a partner, complete the following chart. Share your responses in a class discussion.



Name _____

Directions: Answer the following questions on a separate sheet of paper. Starred questions indicate thought or opinion questions. Use your answers in class discussions, for writing assignments, and to review for tests.

Special Assignment: Using the Metaphors and Similes chart on page 15 of this guide, list metaphors and similes from each section. Continue this activity on your own paper.

Part One, pp. 9-41

- 1. Identify Chief Bromden, Nurse Ratched, and McMurphy and give two characteristics of each one. What is Bromden's nickname? Why?
- 2. *What does Bromden do when he feels threatened? What do you think this indicates about him?
- 3. *Identify the setting. How would you describe the atmosphere? Why?
- 4. Identify and explain the two classifications of patients on the ward when McMurphy arrives. Give the name of two patients in each classification. How is McMurphy classified?
- 5. *What metaphors does the narrator use to describe the hospital and the ward? What does this suggest to you?
- 6. What is Nurse Ratched's objective for each of the patients? What methods does she use to achieve this?
- 7. Who is Mr. Taber? Why does Nurse Ratched consider him to be a success story?
- 8. *Prediction: How will McMurphy keep the hospital from running smoothly?

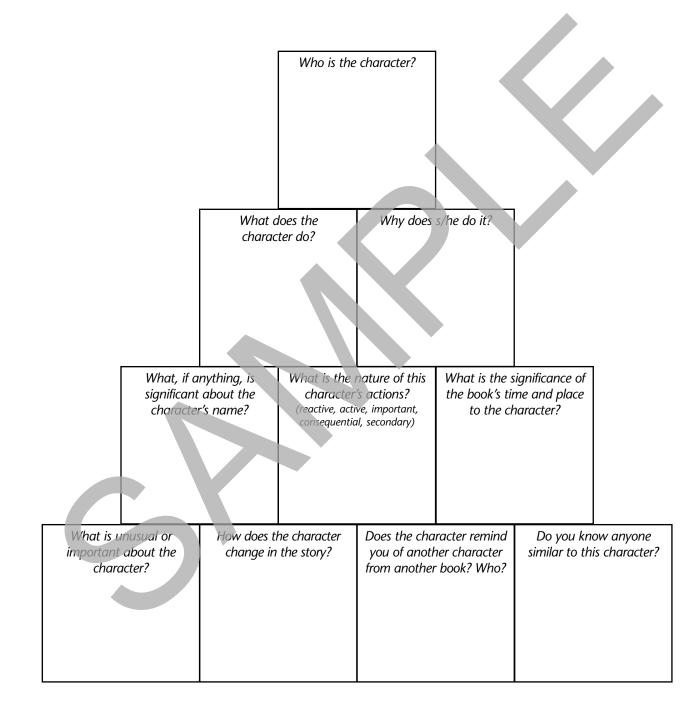
pp. 42–69

- 1. Describe how Nurse Ratched manipulates the patients during the first Group Meeting McMurphy attends. What is Bromden tempted to do? Why doesn't he do so?
- 2. What does Ratched reveal about McMurphy? How does McMurphy react to her?
- 3. Why has McMurphy been sent to the mental hospital?
- 4. *Describe Dr. Spivey and explain whether or not you think he is competent.
- 5. *To what does McMurphy compare the Group Meeting? Explain what you think this means.
- 6. To what does Harding compare the patients? Why does he do so?
- 7. *How do the men react after the Group Meeting? Why are they all afraid to oppose Nurse Ratched? How do you think this affects McMurphy?
- 8. What does McMurphy wager he can do in one week? How much does each man bet?
- 9. Why does the author, Ken Kesey, capitalize phrases like "Group Meeting"?
- 10. *Prediction: Will McMurphy win the wager? How?

Name _____

Character Analysis Blocks

Directions: Analyze Nurse Ratched by completing the graphic below.



Character Analysis

Directions: Working in small groups, discuss the attributes of the characters listed below. In each character's box, write several words or phrases that describe him or her.

